#### **Product Information**

## Air Conditioning

PUMY-SP R410A Inverter Heat Pump (12.5-15.5kW) Multi-Split Units

Making a World of Difference

**Multi-Splits** 



The **PUMY-SP** series allow up to 10 indoor units to be connected to a single outdoor unit, using the standard City Multi branch pipework system or via branch boxes and/or LEV kits to connect M Series or Mr Slim indoor units. This makes it an economic and efficient answer for multi-room applications, whilst also offering space saving benefits.

### **Key Features**

- The condensing unit is extremely slimline which allows easy location and application of the system
- Connect stylish M Series wall mounted and floor mounted indoor units to the system via the LEV kit interface PAC-LV11M
- Connect M Series and Mr Slim indoor units via the PAC-MK-BC boxes alongside VRF indoor units to the same system





#### **Product Information**

# Air Conditioning

PUMY-SP R410A Inverter Heat Pump (12.5-15.5kW) Multi-Split Units

Making a World of Difference



PUMY-SP OUTDOOR UNITS		PUMY-SP112VKM	PUMY-SP112YKM	PUMY-SP125VKM	PUMY-SP125YKM	PUMY-SP140VKM	PUMY-SP140YKM
NUMBER OF CONNECTABLE INDOOR UNITS	Branch box / Mixed*1	8 / 10	8 / 10	8 / 10	8 / 10	8 / 10	8 / 10
CAPACITY (kW)	Heating (nominal)	14.0	14.0	16.0	16.0	16.5	16.5
	Cooling (nominal)	12.5	12.5	14.0	14.0	15.5	15.5
	Heating (UK)	13.9	13.9	15.8	15.8	16.3	16.3
	Cooling (UK)	10.0	10.0	11.2	11.2	12.4	12.4
COP / EER (NOMINAL)		4.42 / 4.03	4.42 / 4.03	4.10 / 3.65	4.10 / 3.65	4.10 / 3.30	4.10 / 3.30
SCOP / SEER		-	-	-	-	-	-
MAX AIRFLOW (m³/min)	Heating / Cooling	77	77	83	83	83	83
SOUND PRESSURE LEVEL (dBA)		52	52	53	53	54	54
SOUND POWER LEVEL (dBA)	Cooling	72	72	73	73	74	74
DIMENSIONS (mm)	Width x Depth x Height	1050 x 330+40 x 981	1050 x 330+40 x 981	1050 x 330+40 x 981	1050 x 330+40 x 981	1050 x 330+40 x 981	1050 x 330+40 x 981
WEIGHT (kg)		93	94	93	94	93	94
ELECTRICAL SUPPLY		220-240v, 50Hz	380-415v, 50Hz	220-240v, 50Hz	380-415v, 50Hz	220-240v, 50Hz	380-415v, 50Hz
PHASE		Single	Three	Single	Three	Single	Three
POWER INPUT (kW)	Heating/Cooling (nominal)	3.17 / 3.10	3.17 / 3.10	3.90 / 3.84	3.90 / 3.84	4.02 / 4.70	4.02 / 4.70
	Heating/Cooling (UK)	4.18 / 1.61	4.18 / 1.61	5.15 / 2.00	5.15 / 2.00	5.31 / 2.44	5.31 / 2.44
STARTING CURRENT (A)		14	7	14	7	14	7
RUNNING CURRENT (A)	Heating/Cooling [MAX]	13.48 / 13.18 [30.5]	4.82 / 4.71 [13.0]	16.58 / 16.33 [30.5]	5.93 / 5.83 [13.0]	17.09 / 19.98 [30.5]	6.11 / 7.14 [13.0]
FUSE RATING (BS88) - HRC (A)		1 x 32	1 x 16	1 x 32	1 x 16	1 x 32	1 x 16
PIPE SIZE MM (in)	Gas	15.88 (5/8")	15.88 (5/8")	15.88 (5/8")	15.88 (5/8")	15.88 (5/8")	15.88 (5/8")
	Liquid	9.52 (3/8")	9.52 (3/8")	9.52 (3/8")	9.52 (3/8")	9.52 (3/8")	9.52 (3/8")
TOTAL PIPING LENGTH (m)	Branch box / Mixed*1	120	120	120	120	120	120
FURTHEST PIPING LENGTH (m)	(With no branch boxes)	80 (70)	80 (70)	80 (70)	80 (70)	80 (70)	80 (70)
BETWEEN BRANCH BOX AND OUTDOOR UNIT - LENGTH (m)		55	55	55	55	55	55
BETWEEN BRANCH BOX AND INDOOR UNIT - LENGTH (m)		25	25	25	25	25	25
BETWEEN INDOOR AND OUTDOOR UNIT - HEIGHT (m)		50m max*2	50m max*2	50m max*2	50m max*2	50m max*2	50m max*2
BETWEEN INDOOR AND INDOOR UNITS - HEIGHT (m) Branch box / Mixed*1		12	12	12	12	12	12
CHARGE REFRIGERANT (kg) / CO <sub>2</sub> EQUIVALENT (t) - R410A (GWP 2088)		3.5 / 7.31	3.5 / 7.31	3.5 / 7.31	3.5 / 7.31	3.5 / 7.31	3.5 / 7.31
MAX ADDITIONAL REFRIGERANT (kg) / CO <sub>2</sub> EQUIVALENT (t) - R410A (GWP 2088)		9.0 / 18.79	9.0 / 18.79	9.0 / 18.79	9.0 / 18.79	9.0 / 18.79	9.0 / 18.79

Notes: \*1 Branch box - only using branch boxes (PAC-MK) on the system. Mixed - using a mix of branch boxes (PAC-MK) and City Multi indoor units on the same system. \*2 40m max if outdoor installed below. 30m if mixed system. \*3 SCOP / SEER available separately in the 'City Multi VRF Seasonal Efficiency' document. Based on Ecodesign Lot 6 to EN14825 standard.

PAC-MK - BRA	ANCH BOX	PAC-MK31BC	PAC-MK51BC	
NUMBER OF CONN	ECTABLE INDOOR UNITS	3	5	
COMPATIBLE INDO	OR UNITS	M Series, Mr Slim	M Series, Mr Slim	
WEIGHT (kg)		6.7	7.4	
DIMENSIONS (mm) Width x Depth x Height		450 x 280 x 170	450 x 280 x 170	
POWER SUPPLY TO	From outdoor unit	3 core + earth	3 core + earth	
BRANCH BOX*1	Separate supply	220-240v, 50Hz / Single Phase	220-240v, 50Hz / Single Phase	
Separate supply fuse rating (BS88) - HRC (A)		6	6	
POWER SUPPLY TO INDOOR UNITS From branch box		3 core + earth	3 core + earth	

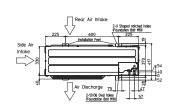
Rear View

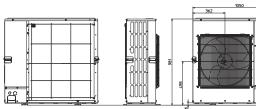
PAC-LV - LEV KIT IN	PAC-LV11M		
NUMBER OF CONNECTABLE	1		
COMPATIBLE INDOOR UNITS	M Series		
CAPACITY INDEX OF INDOOR UNITS		15 to 50	
WEIGHT (kg)		3.5	
DIMENSIONS (mm)	Width x Depth x Height	355 x 142 x 138	
ELECTRICAL SUPPLY		220-240v, 50Hz / Single Phase	
FUSE RATING (BS88) - HRC (	A)	6	

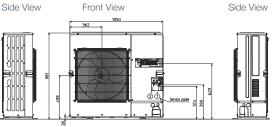
Note: \*1 Either option is available for power supply from outdoor unit OR from a separate supply.

### Upper View

#### PUMY-SP112/125/140(V)(Y)KM







Note: The indoor unit connected to the PAC-LV11 cannot be grouped with other City Multi indoor units. Group control with other M Series indoor units + PAC-LV11 is possible via ME controller or system controller only. Group control is not possible via an MA controller, IT terminal or wireless remote controller. ME control functions energy management, charge apportioning, interlock and free contact are not available.



Telephone: 01707 282880 email: air.conditioning@meuk.mee.com web: airconditioning.mitsubishielectric.co.uk

UNITED KINGDOM Mitsubishi Electric Europe Living Environment Systems Division Travellers Lane, Hatfield, Hertfordshire, AL10 8XB, England General Enquiries Telephone: 01707 282880 Fax: 01707 278881

IRELAND Mitsubishi Electric Europe Westgate Business Park, Ballymount, Dublin 24, Ireland Telephone: Dublin (01) 419 8800 Fax: Dublin (01) 419 8890 International code: (003531)

Country of origin: United Kingdom – Japan – Thaland – Malaysia. OMitsubish lectric Europe 2018. Misubish Bectric are trademarks of Misubish Electric Europe B.V. The company reserves the right to make any variation to the equipment described, or to withdraw or replace products without prior notification or public announcement. Misubish Electric is constantly developing and improving its products. All descriptions, illustration drawings and specifications in this publication present only general particulars and shall not form part of any contract. All goods are supplied subject to the Company's General Conditions of Sale, a copy of which is available on request Third-party product and brand rames may be trademarks or registered trademarks of their respective owners.

The fuse rating is for guidance only. Please refer to the relevant databook for detailed specification. It is the responsibility of a qualified electrician/electrical engineer to select the correct cable size and fuse rating based on current regulation tespecific conditions. Missuisini Electric's air conditioning equipment and heat pump systems contain a fluorinated greenhouse gas, R410A, (MP-2088), R2C (MP-975), R407C (GWP-1774) or R154a (GWP-1403). These GWP are based on Pagicalation (EU) No ST/2014 from (PCC 414 edition. In case of Pagicalation (EU) No ST/2014 from (PCC 4144 (GWP-1054) (GWP-1604). R414a (GWP-1054).



Mitsubishi Electric UK's commitment to the environment















thehub.mitsubishielectric.co.uk











